

CYLINDER PENDANT SERIES MAGNETIC TRACK LIGHT

GENERAL SPECIFICATION

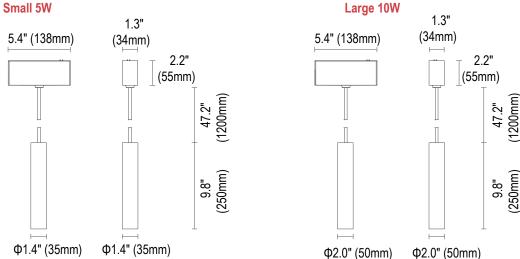
Elegent body coating and antiglare cover. Thanks to the length adjustable cable, the magnetic pendant works smooth in different spaces. Comfortable lighting without glare. Minimal glare and multiple light beams.

CCT: 2700K/3000K/4000K CRI: RA90 DIM: Triac,0/1-10V, Installation: Magnetic Environment: Indoor





DIMENSION



Φ2.0" (50mm)

Ordering Information Example: CYLP05-3090-24V-30-MTM-BK

| Series | Watts | - CCT&CRI | _ Voltage | Lens | Installation | - Finish |
|--------|-----------------------------------|--|--------------------------|--|-------------------------------|--|
| CYLP | 05 - 5W 10 - 10W | - 2790 - 2700K 90Ra 3090 - 3000K 90Ra 4090 - 4000K 90Ra | - 24V-24Vdc ¹ | 20 - 20 degree 30 - 30 degree 40 - 40 degree 18 - 18 degree 24 - 24 degree 36 - 36 degree | MTM - Magnetic Track Mount | - BK -Black ² Optional WH -White ² |

Notice:

1. The fixture is used for 24V magnectic track system.

2. Standard Finish is black. Custom colors might be available for an additional fee. Please check with Customer Service for more information.



Small 5W

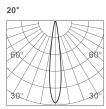


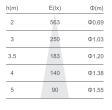
Large 10W

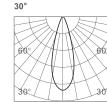


PHOTOMETRY

All published luminaire photometric testing performed to IESNA LM-79-08 standards by a NVLAP certified laboratory.





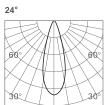


| | h(m) | E(Ix) | Φ(m) |
|---|------|-------|-------|
| | 1 | 2519 | Φ0.32 |
| 7 | 2 | 629 | Φ0.65 |
| | 3 | 279 | Φ0.98 |
| | 4 | 157 | Φ1.31 |
| | 5 | 100 | Φ1.64 |

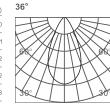
| 40° | | |
|-----|-----|------------------|
| X | | - X X X |
| Y | 130 | 7 6 |

| h(m) | E(lx) | Φ(m) |
|------|-------|-------|
| 2 | 278 | Φ0.96 |
| 3 | 124 | Φ1.44 |
| 3.5 | 91 | Φ1.68 |
| 4 | 69 | Φ1.92 |
| 5 | 44 | Ф2.40 |

| E(Ix) | Φ(m) |
|-------|-------|
| 3011 | Φ0.32 |
| 752 | Φ0.64 |
| 334 | Φ0.97 |
| 188 | Φ1.29 |
| 120 | Φ1.62 |







| h(m) | E(lx) | Ф(m) |
|------|-------|-------|
| 1 | 2154 | Φ0.64 |
| 2 | 538 | Φ1.28 |
| 3 | 239 | Φ1.92 |
| 4 | 134 | Φ2.56 |
| 5 | 86 | Φ3.21 |

PERFORMANCE DATA

Lumen values are estimated with LED data sheet.

5

| Watts | Lens | Lumen Output | CRI | CCT | LPW |
|-------|-----------|-----------------|-----|-------|-----|
| 5 | 20/30/40° | 440 | 90 | 3000K | 88 |
| 10 | 18/24/36° | 780 | 90 | 3000K | 78 |

Warranty Five year limited warranty.

r ive year infined warranty.

1135 Thomas Busch Highway, Pennsauken, NJ 08110 ©2019 ABOVE ALL Lighting, Inc. All rights reserved

866-222-8866 info@abovealllighting.com www.AboveAllLighting.com * Specifications subject to change without notice.